

Mandatory

Recommendation



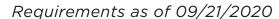


STATE	California	Washington	Florida	Oregon	Texas
MONEY SPENT ON FARM LABOR (2017)	\$14,132,682,000	\$4,844,520,000	\$2,899,415,000	\$2,527,827,000	\$2,312,928,000
COVID-19 CASES AS OF 9/20/20	786,168	82,548	683,754	30,801	713,007
RATE PER 100,000	1,146.8	698.5	1,966.5	399.9	1,329.7
PPE	<b>✓</b>	<b>✓</b>	×	<b>✓</b>	×
PHYSICAL DISTANCING	<b>✓</b>	<b>✓</b>	×	<b>✓</b>	×
WORKPLACE DISINFECTION	<b>✓</b>	<b>✓</b>	×	<b>✓</b>	×
HAND-WASHING STATIONS	<b>✓</b>	<b>✓</b>	×	<b>✓</b>	×
EDUCATIONAL MATERIALS AND TRAINING	<b>✓</b>	<b>✓</b>	×	<b>✓</b>	×
ISOLATION REQUIREMENTS	<b>✓</b>	<b>✓</b>	×	<b>✓</b>	×
TESTING	<b>✓</b>	<b>✓</b>	×	<b>✓</b>	×
TOILET FACILITY	<b>✓</b>	×	×	<b>✓</b>	×
HOUSING	<b>✓</b>	<b>✓</b>	×	<b>✓</b>	×
TRANSPORTATION	<b>✓</b>	<b>✓</b>	×	<b>✓</b>	×

Nothing 🗸 Has Guidance 🗙 No Guidance

Recommendation

Mandatory





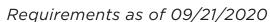


STATE	Wisconsin	Michigan	New York	Minnesota	North Carolina
MONEY SPENT ON FARM LABOR (2017)	\$2,067,530,000	\$1,923,667,000	\$1,652,274,000	\$1,534,821,000	\$1,466,016,000
COVID-19 CASES AS OF 9/20/20	101,227	128,087	449,900	90,017	193,547
RATE PER 100,000	906.2	867.7	1686.9	923.2	1085.5
PPE	<b>✓</b>	<b>✓</b>	<b>✓</b>	<b>✓</b>	<b>✓</b>
PHYSICAL DISTANCING	<b>✓</b>	<b>✓</b>	<b>/</b>	<b>✓</b>	<b>/</b>
WORKPLACE DISINFECTION	<b>✓</b>	<b>✓</b>	<b>/</b>	<b>✓</b>	<b>✓</b>
HAND-WASHING STATIONS	<b>✓</b>	×	<b>✓</b>	×	<b>✓</b>
EDUCATIONAL MATERIALS AND TRAINING	<b>✓</b>	<b>✓</b>	<b>✓</b>	<b>✓</b>	<b>✓</b>
ISOLATION REQUIREMENTS	<b>✓</b>	<b>✓</b>	<b>✓</b>	×	<b>✓</b>
TESTING	×	<b>✓</b>	<b>✓</b>	<b>✓</b>	<b>✓</b>
TOILET FACILITY	<b>✓</b>	<b>✓</b>	<b>✓</b>	×	<b>✓</b>
HOUSING	<b>✓</b>	<b>✓</b>	<b>/</b>	<b>✓</b>	<b>✓</b>
TRANSPORTATION	<b>✓</b>	×	<b>✓</b>	×	<b>✓</b>

Nothing 🗸 Has Guidance 🗙 No Guidance

Recommendation

Mandatory







STATE	Pennsylvania	Idaho	Iowa	Illinois	Ohio
MONEY SPENT ON FARM LABOR (2017)	\$1,461,472,000	\$1,335,322,000	\$1,265,850,000	\$1,147,739,000	\$1,146,973,000
COVID-19 CASES AS OF 9/20/20	154,867	37,491	80,410	276,443	144,309
RATE PER 100,000	845.3	1,036.2	1,337.0	1,355.2	719.2
PPE	<b>✓</b>	<b>✓</b>	<b>✓</b>	<b>✓</b>	<b>✓</b>
PHYSICAL DISTANCING	<b>✓</b>	<b>✓</b>	<b>/</b>	<b>/</b>	<b>/</b>
WORKPLACE DISINFECTION	<b>✓</b>	<b>✓</b>	<b>/</b>	<b>/</b>	<b>/</b>
HAND-WASHING STATIONS	<b>✓</b>	<b>✓</b>	<b>/</b>	<b>/</b>	<b>/</b>
EDUCATIONAL MATERIALS AND TRAINING	<b>✓</b>	<b>✓</b>	×	<b>✓</b>	×
ISOLATION REQUIREMENTS	<b>✓</b>	<b>✓</b>	<b>✓</b>	<b>✓</b>	<b>✓</b>
TESTING	×	×	<b>✓</b>	<b>✓</b>	×
TOILET FACILITY	<b>✓</b>	×	<b>✓</b>	<b>✓</b>	×
HOUSING	<b>✓</b>	×	<b>✓</b>	<b>/</b>	×
TRANSPORTATION	<b>✓</b>	<b>✓</b>	<b>✓</b>	<b>✓</b>	<b>✓</b>

Nothing 🗸 Has Guidance 🗙 No Guidance

Requirements as of 09/21/2020





STATE	Nebraska	Colorado	Arizona	Kansas	Indiana
MONEY SPENT ON FARM LABOR (2017)	\$1,112,423,000	\$1,039,179,000	\$967,565,000	\$952,531,000	\$914,014,000
COVID-19 CASES AS OF 9/20/20	41,083	64,837	214,021	52,700	111,505
RATE PER 100,000	1,276.0	778.4	2,259.1	862.4	932.1
PPE	<b>✓</b>	<b>✓</b>	×	×	×
PHYSICAL DISTANCING	<b>/</b>	<b>✓</b>	×	×	X
WORKPLACE DISINFECTION	<b>✓</b>	<b>✓</b>	×	×	<b>✓</b>
HAND-WASHING STATIONS	×	<b>✓</b>	×	×	<b>✓</b>
EDUCATIONAL MATERIALS AND TRAINING	×	<b>✓</b>	×	×	<b>✓</b>
ISOLATION REQUIREMENTS	×	<b>✓</b>	×	×	<b>✓</b>
TESTING	<b>✓</b>	<b>✓</b>	×	×	X
TOILET FACILITY	×	<b>✓</b>	X	×	<b>✓</b>
HOUSING	×	<b>✓</b>	×	×	<b>✓</b>
TRANSPORTATION	×	<b>✓</b>	×	×	×















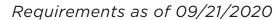
STATE	Kentucky	Georgia	Virginia	Missouri	New Jersey
MONEY SPENT ON FARM LABOR (2017)	\$775,062,000	\$769,931,000	\$746,953,000	\$714,066,000	\$670,661,000
COVID-19 CASES AS OF 9/20/20	61,542	306,155	140,395	114,170	199,762
RATE PER 100,000	606.0	1,596.6	1,010.5	684.4	2,013.4
PPE	×	<b>✓</b>	<b>✓</b>	×	<b>✓</b>
PHYSICAL DISTANCING	×	<b>✓</b>	<b>✓</b>	×	<b>✓</b>
WORKPLACE DISINFECTION	×	<b>✓</b>	<b>/</b>	×	<b>✓</b>
HAND-WASHING STATIONS	×	<b>✓</b>	<b>✓</b>	×	<b>✓</b>
EDUCATIONAL MATERIALS AND TRAINING	×	×	<b>✓</b>	×	<b>✓</b>
ISOLATION REQUIREMENTS	×	<b>✓</b>	<b>✓</b>	×	<b>✓</b>
TESTING	×	×	<b>✓</b>	×	<b>✓</b>
TOILET FACILITY	×	<b>✓</b>	<b>✓</b>	×	<b>✓</b>
HOUSING	×	<b>✓</b>	<b>✓</b>	×	<b>✓</b>
TRANSPORTATION	×	<b>✓</b>	<b>✓</b>	×	<b>✓</b>







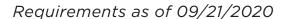








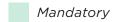
STATE	Arkansas	North Dakota	New Mexico	Mississippi	Oklahoma
MONEY SPENT ON FARM LABOR (2017)	\$637,667,000	\$521,001,000	\$496,245,000	\$494,394,000	\$479,826,000
COVID-19 CASES AS OF 9/20/20	75,723	17,958	27,579	93,364	76,807
RATE PER 100,000	1,281.5	787.6	908.7	1,751.3	851.7
PPE	×	<b>✓</b>	<b>✓</b>	×	×
PHYSICAL DISTANCING	×	<b>✓</b>	<b>✓</b>	×	X
WORKPLACE DISINFECTION	<b>✓</b>	<b>✓</b>	<b>✓</b>	×	×
HAND-WASHING STATIONS	<b>✓</b>	<b>✓</b>	<b>✓</b>	×	×
EDUCATIONAL MATERIALS AND TRAINING	<b>✓</b>	×	<b>✓</b>	×	×
ISOLATION REQUIREMENTS	<b>✓</b>	<b>✓</b>	<b>✓</b>	×	×
TESTING	<b>✓</b>	×	×	×	×
TOILET FACILITY	<b>✓</b>	X	×	×	X
HOUSING	<b>✓</b>	×	<b>✓</b>	×	×
TRANSPORTATION	<b>✓</b>	×	<b>✓</b>	×	×








STATE	Louisiana	South Dakota	Connecticut	Hawaii	Montana
MONEY SPENT ON FARM LABOR (2017)	\$471,768,000	\$459,221,000	\$454,230,000	\$449,765,000	\$442,579,000
COVID-19 CASES AS OF 9/20/20	161,219	18,696	55,527	11,403	10,299
RATE PER 100,000	2,308.5	951.6	1,365.3	110.9	318.3
PPE	×	×	<b>✓</b>	×	×
PHYSICAL DISTANCING	×	×	×	×	×
WORKPLACE DISINFECTION	×	×	<b>✓</b>	×	×
HAND-WASHING STATIONS	×	×	<b>✓</b>	×	×
EDUCATIONAL MATERIALS AND TRAINING	×	×	<b>✓</b>	×	×
ISOLATION REQUIREMENTS	×	×	<b>✓</b>	×	×
TESTING	×	×	×	×	×
TOILET FACILITY	×	×	<b>✓</b>	×	X
HOUSING	×	×	×	×	×
TRANSPORTATION	×	×	×	×	×















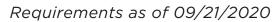
STATE	Tennessee	Maryland	Alabama	Utah	Massachusetts
MONEY SPENT ON FARM LABOR (2017)	\$437,842,000	\$423,076,000	\$386,086,000	\$362,849,000	\$356,450,000
COVID-19 CASES AS OF 9/20/20	183,514	120,156	144,962	63,772	127,540
RATE PER 100,000	1,387.5	1,404.6	1,622.3	1,218.0	1,675.4
PPE	<b>✓</b>	<b>✓</b>	×	×	<b>✓</b>
PHYSICAL DISTANCING	<b>✓</b>	<b>✓</b>	×	×	<b>✓</b>
WORKPLACE DISINFECTION	<b>/</b>	<b>/</b>	×	×	<b>✓</b>
HAND-WASHING STATIONS	<b>✓</b>	<b>✓</b>	×	×	<b>✓</b>
EDUCATIONAL MATERIALS AND TRAINING	<b>✓</b>	<b>✓</b>	×	×	<b>✓</b>
ISOLATION REQUIREMENTS	<b>✓</b>	<b>✓</b>	×	×	<b>✓</b>
TESTING	<b>✓</b>	×	×	×	<b>✓</b>
TOILET FACILITY	×	<b>✓</b>	×	×	<b>✓</b>
HOUSING	<b>✓</b>	<b>✓</b>	×	×	<b>✓</b>
TRANSPORTATION	<b>✓</b>	<b>✓</b>	×	×	<b>✓</b>















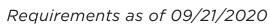
STATE	South Carolina	Maine	Wyoming	Vermont	Nevada
MONEY SPENT ON FARM LABOR (2017)	\$352,052,000	\$327,161,000	\$278,904,000	\$194,796,000	\$164,838,000
COVID-19 CASES AS OF 9/20/20	137,708	5,077	4,872	1,715	75,804
RATE PER 100,000	1,597.1	286.3	428.4	223.5	1,419.3
PPE	×	×	×	<b>✓</b>	<b>✓</b>
PHYSICAL DISTANCING	×	<b>✓</b>	×	<b>✓</b>	<b>✓</b>
WORKPLACE DISINFECTION	×	<b>/</b>	×	<b>✓</b>	<b>✓</b>
HAND-WASHING STATIONS	×	<b>✓</b>	×	<b>✓</b>	×
EDUCATIONAL MATERIALS AND TRAINING	×	<b>✓</b>	×	<b>✓</b>	×
ISOLATION REQUIREMENTS	×	<b>✓</b>	×	×	×
TESTING	×	×	×	×	×
TOILET FACILITY	×	<b>✓</b>	×	<b>✓</b>	X
HOUSING	×	<b>✓</b>	×	×	×
TRANSPORTATION	×	<b>✓</b>	×	<b>✓</b>	×















STATE	New Hampshire	Delaware	West Virginia	Rhode Island	Alaska
MONEY SPENT ON FARM LABOR (2017)	\$119,863,000	\$80,876,000	\$77,619,000	\$38,393,000	\$0
COVID-19 CASES AS OF 9/20/20	7,947	19,566	14,062	23,620	6,822
RATE PER 100,000	474.5	1,489.5	330.0	1,723.6	342.3
PPE	×	×	×	<b>✓</b>	X
PHYSICAL DISTANCING	<b>✓</b>	×	×	<b>✓</b>	×
WORKPLACE DISINFECTION	×	×	×	<b>✓</b>	×
HAND-WASHING STATIONS	X	×	×	×	×
EDUCATIONAL MATERIALS AND TRAINING	×	×	×	<b>✓</b>	×
ISOLATION REQUIREMENTS	×	×	×	<b>✓</b>	×
TESTING	×	×	×	×	×
TOILET FACILITY	×	×	×	×	X
HOUSING	×	×	×	×	×
TRANSPORTATION	×	×	×	×	×







