Recommendation

Mandatory

Requirements as of 6/30/2020





STATE	California	Washington	Florida	Oregon	Texas
MONEY SPENT ON FARM LABOR (2017)	\$14,132,682,000	\$4,844,520,000	\$2,899,415,000	\$2,527,827,000	\$2,312,928,000
COVID-19 CASES AS OF 7/7/20	271,684	36,985	203,376	10,395	200,557
RATE PER 100,000	686.8	490.8	954.8	248.0	698.8
PPE	✓	✓	×	✓	×
PHYSICAL DISTANCING	✓	✓	×	/	×
WORKPLACE DISINFECTION	✓	✓	×	/	X
HAND-WASHING STATIONS	✓	✓	×	✓	×
EDUCATIONAL MATERIALS AND TRAINING	✓	✓	×	✓	×
ISOLATION REQUIREMENTS	✓	✓	×	✓	×
TESTING	✓	✓	×	✓	×
TOILET FACILITY	✓	×	×	✓	×
HOUSING	✓	✓	×	✓	×
TRANSPORTATION	✓	✓	×	✓	×

Nothing 🗸 Has Guidance 🗙 No Guidance

Requirements as of 6/30/2020





STATE	Wisconsin	Michigan	New York	Minnesota	North Carolina
MONEY SPENT ON FARM LABOR (2017)	\$2,067,530,000	\$1,923,667,000	\$1,652,274,000	\$1,534,821,000	\$1,466,016,000
COVID-19 CASES AS OF 7/7/20	35,230	73,269	180,433	39,133	74,529
RATE PER 100,000	606.0	733.6	1,619.2	697.4	717.8
PPE	✓	✓	✓	✓	✓
PHYSICAL DISTANCING	✓	✓	✓	✓	✓
WORKPLACE DISINFECTION	✓	✓	✓	✓	✓
HAND-WASHING STATIONS	✓	×	✓	×	✓
EDUCATIONAL MATERIALS AND TRAINING	✓	✓	✓	✓	✓
ISOLATION REQUIREMENTS	✓	✓	✓	×	✓
TESTING	×	✓	✓	×	✓
TOILET FACILITY	×	✓	✓	×	✓
HOUSING	✓	✓	✓	×	✓
TRANSPORTATION	×	×	✓	×	✓

Nothing 🗸 Has Guidance 🗙 No Guidance

Recommendation

Mandatory

Recommendation

Mandatory

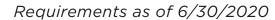
Requirements as of 6/30/2020





STATE	Pennsylvania	Idaho	lowa	Illinois	Ohio
MONEY SPENT ON FARM LABOR (2017)	\$1,461,472,000	\$1,335,322,000	\$1,265,850,000	\$1,147,739,000	\$1,146,973,000
COVID-19 CASES AS OF 7/7/20	91,299	8,052	31,657	148,987	57,956
RATE PER 100,000	712.9	459.0	1,003.0	1,169.3	495.8
PPE	✓	✓	✓	✓	✓
PHYSICAL DISTANCING	✓	✓	/	/	✓
WORKPLACE DISINFECTION	✓	✓	/	/	✓
HAND-WASHING STATIONS	✓	✓	✓	✓	✓
EDUCATIONAL MATERIALS AND TRAINING	✓	✓	×	✓	×
ISOLATION REQUIREMENTS	✓	✓	✓	✓	✓
TESTING	×	×	✓	✓	×
TOILET FACILITY	✓	×	✓	✓	×
HOUSING	✓	×	✓	✓	×
TRANSPORTATION	✓	✓	✓	✓	✓

Nothing 🗸 Has Guidance 🗙 No Guidance







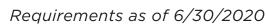
STATE	Nebraska	Colorado	Arizona	Kansas	Indiana
MONEY SPENT ON FARM LABOR (2017)	\$1,112,423,000	\$1,039,179,000	\$967,565,000	\$952,531,000	\$914,014,000
COVID-19 CASES AS OF 7/7/20	20,046	34,257	101,441	16,901	48,331
RATE PER 100,000	1,039.0	601.5	1,414.5	580.5	722.2
PPE	✓	✓	×	×	X
PHYSICAL DISTANCING	/	✓	X	×	X
WORKPLACE DISINFECTION	✓	✓	×	×	✓
HAND-WASHING STATIONS	×	✓	×	×	✓
EDUCATIONAL MATERIALS AND TRAINING	×	✓	×	×	✓
ISOLATION REQUIREMENTS	×	✓	×	×	✓
TESTING	✓	✓	×	×	X
TOILET FACILITY	×	✓	X	×	✓
HOUSING	×	✓	×	×	✓
TRANSPORTATION	×	✓	×	×	×















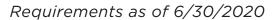
STATE	Kentucky	Georgia	Virginia	Missouri	New Jersey
MONEY SPENT ON FARM LABOR (2017)	\$775,062,000	\$769,931,000	\$746,953,000	\$714,066,000	\$670,661,000
COVID-19 CASES AS OF 7/7/20	17,152	97,064	66,740	23,856	173,611
RATE PER 100,000	383.9	922.7	783.5	389.4	1,948.8
PPE	×	✓	✓	×	✓
PHYSICAL DISTANCING	×	✓	✓	×	✓
WORKPLACE DISINFECTION	×	✓	/	×	✓
HAND-WASHING STATIONS	×	✓	✓	×	✓
EDUCATIONAL MATERIALS AND TRAINING	×	×	✓	×	✓
ISOLATION REQUIREMENTS	×	✓	✓	×	✓
TESTING	×	×	×	×	✓
TOILET FACILITY	×	✓	×	×	✓
HOUSING	×	✓	✓	×	✓
TRANSPORTATION	×	✓	✓	×	✓
















STATE	Arkansas	North Dakota	New Mexico	Mississippi	Oklahoma
MONEY SPENT ON FARM LABOR (2017)	\$637,667,000	\$521,001,000	\$496,245,000	\$494,394,000	\$479,826,000
COVID-19 CASES AS OF 7/7/20	24,253	3,849	13,507	31,257	16,063
RATE PER 100,000	804.7	506.4	644.6	1,046.6	407.4
PPE	×	✓	✓	×	×
PHYSICAL DISTANCING	×	✓	✓	×	X
WORKPLACE DISINFECTION	✓	✓	/	×	X
HAND-WASHING STATIONS	✓	✓	✓	×	×
EDUCATIONAL MATERIALS AND TRAINING	✓	×	✓	×	×
ISOLATION REQUIREMENTS	✓	✓	✓	×	×
TESTING	✓	×	×	×	X
TOILET FACILITY	✓	×	×	×	X
HOUSING	✓	×	✓	×	×
TRANSPORTATION	✓	×	✓	×	×















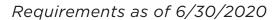
STATE	Louisiana	South Dakota	Connecticut	Hawaii	Montana
MONEY SPENT ON FARM LABOR (2017)	\$471,768,000	\$459,221,000	\$454,230,000	\$449,765,000	\$442,579,000
COVID-19 CASES AS OF 7/7/20	66,327	7,105	46,976	946	1,249
RATE PER 100,000	1,423.3	805.3	1,314.9	66.6	117.6
PPE	×	×	✓	×	×
PHYSICAL DISTANCING	×	×	×	×	×
WORKPLACE DISINFECTION	×	×	✓	×	×
HAND-WASHING STATIONS	×	×	✓	×	×
EDUCATIONAL MATERIALS AND TRAINING	×	×	✓	×	×
ISOLATION REQUIREMENTS	×	×	✓	×	×
TESTING	×	×	×	×	×
TOILET FACILITY	×	×	✓	×	X
HOUSING	×	×	×	×	×
TRANSPORTATION	×	×	×	×	×







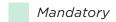








STATE	Tennessee	Maryland	Alabama	Utah	Massachusetts
MONEY SPENT ON FARM LABOR (2017)	\$437,842,000	\$423,076,000	\$386,086,000	\$362,849,000	\$356,450,000
COVID-19 CASES AS OF 7/7/20	52,155	70,396	44,909	26,004	110,137
RATE PER 100,000	770.4	1,165.0	918.8	822.6	1,595.7
PPE	×	×	×	×	×
PHYSICAL DISTANCING	×	×	×	×	×
WORKPLACE DISINFECTION	×	×	×	×	×
HAND-WASHING STATIONS	×	×	×	×	×
EDUCATIONAL MATERIALS AND TRAINING	×	×	×	×	×
ISOLATION REQUIREMENTS	×	×	×	×	×
TESTING	×	×	×	×	×
TOILET FACILITY	×	×	×	×	X
HOUSING	×	×	×	×	×
TRANSPORTATION	×	×	×	X	×
















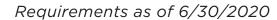
STATE	South Carolina	Maine	Wyoming	Vermont	Nevada
MONEY SPENT ON FARM LABOR (2017)	\$352,052,000	\$327,161,000	\$278,904,000	\$194,796,000	\$164,838,000
COVID-19 CASES AS OF 7/7/20	46,380	3,440	1,675	1,251	23,137
RATE PER 100,000	912.3	257.0	289.9	199.7	762.5
PPE	×	×	×	×	×
PHYSICAL DISTANCING	×	✓	×	×	×
WORKPLACE DISINFECTION	×	/	×	×	X
HAND-WASHING STATIONS	×	✓	×	×	×
EDUCATIONAL MATERIALS AND TRAINING	×	✓	×	×	×
ISOLATION REQUIREMENTS	×	✓	×	×	×
TESTING	×	×	×	×	X
TOILET FACILITY	×	✓	X	×	X
HOUSING	×	✓	×	×	×
TRANSPORTATION	×	✓	×	×	×















STATE	New Hampshire	Delaware	West Virginia	Rhode Island	Alaska
MONEY SPENT ON FARM LABOR (2017)	\$119,863,000	\$80,876,000	\$77,619,000	\$38,393,000	\$ O
COVID-19 CASES AS OF 7/7/20	5,914	12,469	3,442	16,991	1,166
RATE PER 100,000	436.0	1,289.2	190.6	1,607.0	158.1
PPE	×	×	×	×	×
PHYSICAL DISTANCING	×	×	×	×	×
WORKPLACE DISINFECTION	×	×	×	×	×
HAND-WASHING STATIONS	×	×	×	×	×
EDUCATIONAL MATERIALS AND TRAINING	×	×	×	×	×
ISOLATION REQUIREMENTS	X	×	×	×	×
TESTING	×	×	×	×	×
TOILET FACILITY	X	×	×	X	×
HOUSING	X	×	×	×	×
TRANSPORTATION	X	×	×	×	×

